Software

Open Access

OntoDas – a tool for facilitating the construction of complex queries to the Gene Ontology

Kieran O'Neill^{1,2,5}, Alexander Garcia^{*4}, Anita Schwegmann³, Rafael C Jimenez^{1,5}, Dan Jacobson¹ and Henning Hermjakob⁵

Address: ¹Central Node, National Bioinformatics Network, Golf Park, Raapenberg Road, Cape Town, South Africa, ²School of Computer Science, University of KwaZulu-Natal, King Edward Avenue, Pietermaritzburg, South Africa, ³Institute of Infectious Diseases and Molecular Medicine, University of Cape Town, Cape Town, South Africa, ⁴Faculty of Linguistics and Literary Sciences, University of Bremen, Bremen, Germany and ⁵EMBL Outstation-European Bioinformatics Institute (EBI), Wellcome Trust Genome Campus, Hinxton, Cambridgeshire CB10 1SD, UK

Email: Kieran O'Neill - koneill@bccrc.ca; Alexander Garcia* - alexgarciac@gmail.com; Anita Schwegmann - SCHANI002@uct.ac.za; Rafael C Jimenez - rafael@nbn.ac.za; Dan Jacobson - dan@nbn.ac.za; Henning Hermjakob - hhe@ebi.ac.uk * Corresponding author

Published: 16 October 2008

BMC Bioinformatics 2008, 9:437 doi:10.1186/1471-2105-9-437

This article is available from: http://www.biomedcentral.com/1471-2105/9/437

© 2008 O'Neill et al; licensee BioMed Central Ltd.

This is an Open Access article distributed under the terms of the Creative Commons Attribution License (<u>http://creativecommons.org/licenses/by/2.0</u>), which permits unrestricted use, distribution, and reproduction in any medium, provided the original work is properly cited.

Received: 7 January 2008 Accepted: 16 October 2008

Abstract

Background: Ontologies such as the Gene Ontology can enable the construction of complex queries over biological information in a conceptual way, however existing systems to do this are too technical. Within the biological domain there is an increasing need for software that facilitates the flexible retrieval of information. OntoDas aims to fulfil this need by allowing the definition of queries by selecting valid ontology terms.

Results: OntoDas is a web-based tool that uses information visualisation techniques to provide an intuitive, interactive environment for constructing ontology-based queries against the Gene Ontology Database. Both a comprehensive use case and the interface itself were designed in a participatory manner by working with biologists to ensure that the interface matches the way biologists work. OntoDas was further tested with a separate group of biologists and refined based on their suggestions.

Conclusion: OntoDas provides a visual and intuitive means for constructing complex queries against the Gene Ontology. It was designed with the participation of biologists and compares favourably with similar tools. It is available at <u>http://ontodas.nbn.ac.za</u>

Background

Information visualisation and ontologies for information integration

Biological ontologies have recently become a cornerstone for integrating information within the biomedical domain. Biological information is not only highly nested, interconnected and distributed but also heterogeneous in both semantics and syntax [1]. The problem of syntactic heterogeneity has been partially addressed by the development of systems such as the Sequence Retrieval Service (SRS) [2], Entrez [3], Distributed Annotation System (DAS) [4] and others which overcome heterogeneity in the structure and representation of data. Semantics has proven to be more difficult [5], as it deals not only with the meaning and interpretation but also with the context of the data – information. While both syntax and semantics are important obstacles to overcome when constructing knowledge discovery tools for biologists, additional

aspects need to be considered. In this vein, and in parallel with the development of bio-ontologies, research from the field of information visualisation, which aims to provide cognitive support to users working with abstract information [6], has begun to be applied to the biological domain [7-9]. Both of these efforts aim to assist biologists in discovering new biological knowledge by overcoming the semantic heterogeneity in bioinformatics, providing semantic [5] or "higher level" [10] data integration.

Numerous bio-ontologies have been developed, the Gene Ontology (GO) being one of the most visible and widely used [11]. GO is a controlled vocabulary consisting of three distinct ontologies intended to describe the roles of genes and gene products in any organism [12]. GO has been used to annotate gene products in numerous model organisms, providing a controlled vocabulary of terms for these annotations as well as a formalisation of the relationships amongst them. Since a common set of terms exists, queries can be formulated to find gene products with similar functions across the databases annotated with GO. Furthermore, the hierarchy can be transited over, so that queries to find gene products which participate in the process of coagulation will return those participating more specifically in blood coagulation as well as those participating in the regulation of blood coagulation; this enables relationships amongst gene products to be discovered where they were not obvious from their immediate annotations. Finally, multiple term queries can be formulated to find highly specific sets of gene products sharing multiple functions. An example of such a query might be:

"Retrieve gene products that *participate in* **blood coagulation** and *are located in* the **extracellular space** and *have function* **protease inhibitor activity**."

Such queries can be executed using scripts, such as the Perl API to the GO MySQL database. However, both the task of constructing queries in a scripting language and the task of making sense of the results place high cognitive load on the user. These may be made accessible to bench scientists if they could be handled through a GUI.

Query previews

Form-based interfaces for query construction present two problems: Firstly, there is no guarantee that the user will guess the name of a real ontology term [13], nor, since ontology terms themselves can be ambiguous, that a term found will represent what they had in mind [14]. For instance, there is no term for expressing the concept of "inhibition of phagocyte maturation" in GO, although such a term could certainly be used to describe such a process which is known to occur during *Listeria monocytogenes* infection of monocytes. Secondly, combinations of terms entered often generate zero-hit queries, or large result sets which users must browse through [13]; in both cases the result set may not match a user's expectations, or be representative of the entire search space. Combining the GO terms blood coagulation and ommochrome biosynthetic process in a query will result in an empty set, whereas a query consisting of protein binding and cytoplasm will return most of the genes in the dataset. Query previews, a technique from information visualisation which combines browsing with querying, offer a solution to these problems [13]: In query previews, the user is presented with additional terms which can be added at each step when formulating the query. To guide users when selecting from these terms, a summarised preview of the result of each potential new query is provided, often in the form of the number of results. Furthermore, by only displaying those options which will return results, zero-hit queries can be eliminated: This helps to avoid user frustration and reduces cognitive load by presenting users with fewer options [13]. These benefits have been realised in software for constructing ontology-based queries outside of the molecular biological domain: Flamenco [15] and the Drug Ontology Project for Elsevier (DOPE) browser [16] make use of query previews for queries over ontologyannotated data sets. Within bioinformatics, however, such an interface has not, to our knowledge, so far been created.

Existing ontology-based query systems

When applied to biological ontologies, information visualisation has so far focused mainly on providing interfaces for browsing and finding individual ontology terms. Examples of such tools include AmiGO [17], QuickGO [18] and the Ontology Lookup Service (OLS) [19]. A few broader information integration tools, such as BioMart [20] and its web interface, MartView [21] provide the functionality for constructing ontology-based queries. Another tool, GViewer [22], enables the construction of ontology-based queries over the information stored in the rat (Rattus norvegicus) genome database [23]. However, neither of these tools was designed specifically with the purpose of facilitating ontology-based queries: BioMart is intended to be a generic data warehousing system [20], while GViewer focuses on providing a sophisticated genome-wide view of the results of an ontology-based query, but has a simple form-based interface for entering the query itself [22]. Outside of the biological domain, visual tools specifically aimed at facilitating the construction of ontology-based queries have been created, including the DOPE browser [16,24] and Flamenco [15]. A comparison of these tools is presented in table 1.

Presenting OntoDas

Software that visually facilitates the construction of complex, ontology-based queries within bioinformatics Table 1: Comparison of OntoDas with existing systems designed to facilitate ontology-based queries, using various criteria

Criterion	AmiGO	MartView	GViewer	DOPE	Flamenco	OntoDas
I. Problem domains:	Gene Ontology (25 K terms) to multi-species gene DB (2 M entries)	Gene Ontology (25 K terms), individual species gene DBs (30 K entries each)	Gene Ontology (25 K terms), several others (5 K each); rat gene and QTL data (9 K entries)	EMTREE ontology (50 K terms), custom literature DB (10 M entries)	image metadata thesauri (4 K terms each); image databases (35 K entries each)	Gene Ontology (25 K terms) to multi-species gene DB (2 M entries)
2. Types of queries:	single term only; narrowing by evidence code, species.	multiple terms, only one term, evidence code per ontology. Only one species per query	AND, OR, NOT over several ontologies; no species/evidence code narrowing	AND queries of any number of terms; no narrowing criteria	AND queries across any number of terms; only one term per orthogonal ontology; supplementation with keyword search	AND queries across any number of terms
3. Initial term finding:	forms, tree navigation	QuickGO browse, search, but no tie- in with MartView interface	no support	Form with intelligent term suggestion; tree navigation	keyword search, dynamic tree navigation	not yet implemented
4. Combination finding:	no support	no support	no support	valid combinations with first term shown, but limited support for 3 or more	all valid combinations with current query displayed, also size of result set (query previewing)	extensive; all valid combinations displayed, as well as size of result set (query previewing)
5. Display of results:	paged table, links to detail on each query, links to external information.	simplistic but configurable to be richer; spreadsheet export	highly visual SVG; no table but proprietary spreadsheet export	interactive, visual cluster map; problems with scalability	page-able table, links to detail on each entry, ability to construct new queries from annotations of entry	table with links out; paging and CSV download not yet implemented
6. User involvement:	minimal, though possibly via mailing list	no evidence of any	no evidence of any	usability evaluation post- development	multiple cycles of testing, re- development, evaluated against a baseline	extensive participatory design throughout the life cycle
7. Technologies:	web-based: Perl, MySQL	web-based: Perl, BioMart	web-based: Java JSP and Oracle 9i PL/SQL	Desktop-based: Java/Swing, ClusterMap, Sesame RDF store	Web-based: Python WebWare, MySQL, Java/ Lucene optional	Web-based: Ajax (MochiKit and others), Python TurboGears, MySQL, web services

would be useful [25]; OntoDas aims to fulfil this need. This paper is organised as follows: The implementation section presents existing software for this purpose in more detail, introduces Dasty2 [26], then shows how OntoDas was designed to meet this need. The design process is described and illustrated by means of a biological scenario. Additional visual considerations as well as aspects of the technical design of the OntoDas query execution web service are outlined here. This is followed by the results and discussion section, which summarises the novel functionality of OntoDas by comparing it to existing software, describes a usability evaluation exercise carried out with biologists, discusses insights arising from the development of OntoDas, and presents possibilities for future work. The final section of the paper contains a summary of the conclusions drawn.

Implementation

OntoDas was created to be a web-based tool for constructing complex queries against the Gene Ontology. To ensure that it complies with the way in which molecular biologists work, design was carried out with the participation of a biologist who works with infectious diseases, particularly listeriosis. In addition, established information visualisation techniques were used to design an interface specifically designed to facilitate the construction and exploration of complex ontology-based queries. Technically, OntoDas was implemented as a JavaScript application, using web services to communicate with multiple servers and integrate the results in a single view. A web service was implemented around the MySQL version of the GO database to execute queries. The viewing of sequence annotations is provided via the inclusion of Dasty2. Finally, the Ontology Lookup Service is used to facilitate the browsing of query space via lexical similarity between terms (as shown in Figure 1). This is summarised in figure 2.

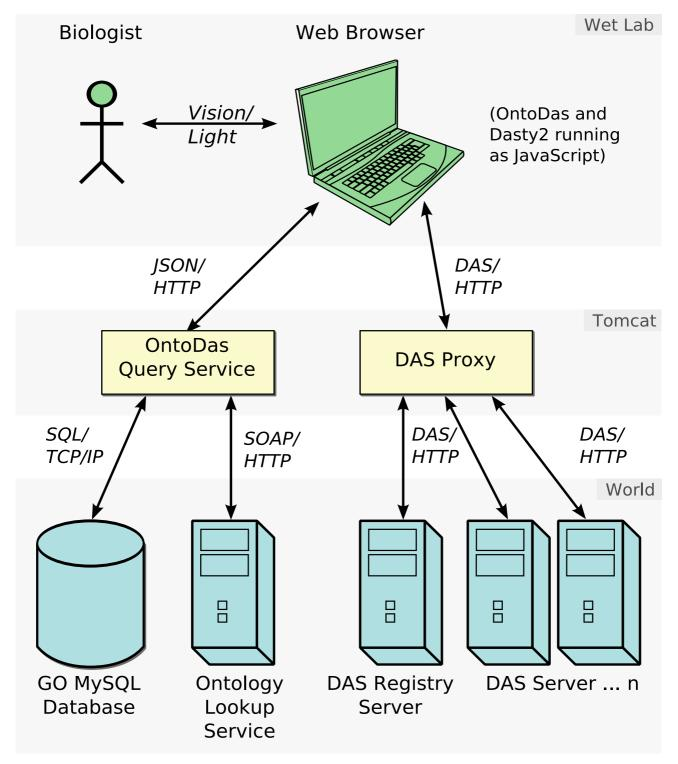
DAS and Dasty2

The design of OntoDas was partially influenced by that of Dasty2, the DAS client integrated into the system. The Distributed annotation system (DAS) provides representational state transfer (REST) style web service to several hundred databases running DAS servers worldwide. This enables transparent access to multiple repositories of bio-

OntoDas, a Da	sty-integrate	ed GO que	ry constructor	- Mozilla Firefox	0000
<u>F</u> ile <u>E</u> dit <u>V</u> iew Hi <u>s</u> tory <u>B</u> ookmar	ks <u>T</u> ools <u>H</u> elp				2 ¹ 2 2 ₁ 2
🔶 🔅 🔹 🙆 🔹 💿 ocalho	st:8180/OntoDas	ontodas.htm/	l?terms=G0:00050	096,GO:0006944 ▶ 🔽 🕻 🕻 🕻	G 🔍 💩 🔻
QUERY SUMMARY					A
Retrieve gene products that <i>have</i> products	e activity GTPa	se activator	activity and par	ticipate in membrane fusion =	1 gene
TERM: GTPase activator activit	У				
+ DETAILS					
Parents:					
Name	New	query			
enzyme activator activity	EE	2	substitute		
GTPase regulator activity	<u> </u>	10	substitute		
Siblings:					
Name		New quer	y		
lipase activator activity		1	substitute		
small GTPase regulator activity		7	substitute		
guany-nucleotide exchange factor activity	/	P 7	substitute		Π
Lexical Neighbours:					
Name		New query			
small GTPase binding	<u></u>	2	substitute		
GTPase regulator activity		10	substitute		
heterotrimeric G-protein complex	88	1	substitute		
Done				auto: en-	-ZA 👬 🖉

Figure I

Substitute term view. The "substitute term" panel for the term *GTPase activator activity* in a complex query. Presented are the parents, siblings and lexical neighbours of the term, as well as the size of the queries which could be created by selecting any of these as a substitute for the term in focus. Substitution with *guanyl-nucleotide exchange factor activity* returns 7 gene products.



OntoDas Architecture. OntoDas has a three-tier architecture: The display tier consists of Ajax running within a web browser, being used by a researcher. The "business" tier runs on an Apache Tomcat web server, and provides query execution as well as DAS proxying. The final tier consists of external systems: The Ontology Lookup Service as well as various DAS services are accessed remotely via HTTP. The GO MySQL database is intended to be installed on a MySQL server on a local network with the Tomcat server.

logical annotations [4], allowing sophisticated visual information integration clients, such as Dasty2, to be built. Dasty2 not only provides a powerful, informationrich view of individual protein sequences, but also illustrates how a rich web client can be created to enable the integration of biological information from multiple sources using the Ajax (asynchronous Javascript and XML) paradigm [27]. As such, it provided both a useful extension to OntoDas for displaying information about gene products, as well as a model on which to base the Onto-Das design.

Participatory design of the interface

Given the uniqueness and complexity of the knowledge domain of molecular biology, a participatory design (PD) [28] approach was taken during the design of OntoDas. PD involves the users actively in the development of the tools or processes they use in their work; this is to ensure that the products designed meet the needs and work practices of the users [29]. This was done by conducting a series of interviews between the software engineer and the molecular immunologist to capture scenarios of use.

Scenario: Investigating the inhibition of phagosome maturation by Listeria bacteria

This section presents a scenario used in the design of OntoDas. The worflow of this scenario is illustrated in Figure 3, and the corresponding functionality illustrated in the form of screen shots in Figures 4, 5, 1, 6 and 7.

Background

The disease listeriosis is caused by the ubiquitous foodborne bacterium *Listeria monocytogenes* [30], and is of particular risk to immunocompromised individuals, such as

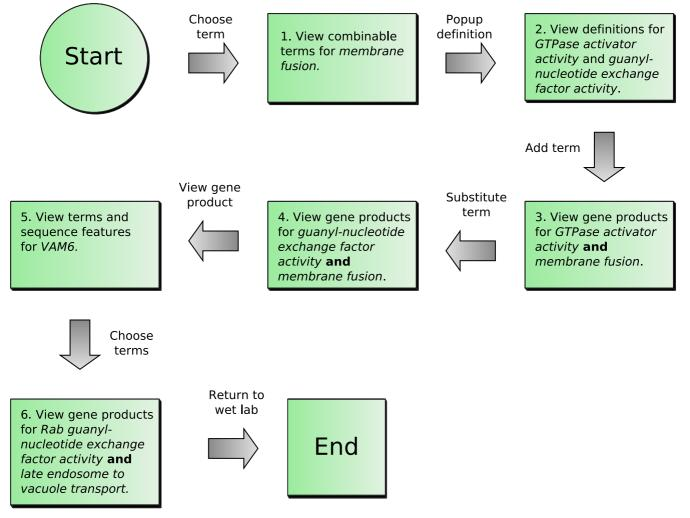


Figure 3

Summary of the biological scenario workflow. The biological scenario detailed in the paper is illustrated here. This workflow represents just one of many paths that a biologist could take when using OntoDas.

OntoDas, a Dasty-integrated GO quer	y construct	or - Mozilla Fire	fox		00
<u>F</u> ile <u>E</u> dit ⊻iew Hi <u>s</u> tory <u>B</u> ookmarks <u>T</u> ools <u>H</u> elp					
누 🔹 🔹 🚳 🕋 💽 http://ontodas.nbn.ac.za/ontodas.hti	nl?terms=G0:0	0006944	\therefore	G •	3 🔍 🕻
QUERY SUMMARY					
Retrieve gene products that <i>participate in</i> membrane fusion = 2	62 gene produ	ucts			
TERM					
TERM: membrane fusion					
COMBINABLE TERMS(1945 terms)					
QUERY RESULTS (262 gene products)					
Full Name	Symbol	Species	UniProt	Entrez	Dasty
Protein required for proper cell fusion and cell morphology	KEL1	Saccharomyces cerevisiae	P38853		Ø
Cysteine-rich secretory protein 1	CRISP1	Homo sapiens	P54107		Ø
CD9 antigen	Cd9	Rattus norvegicus	P40241		Ø
Verprolin 1	Vrp1	Drosophila melanogaster			
mitochondrial G TPase Msp1	msp1	Schizosaccharomyces pombe	P87320		Q
High-affinity inorganic phosphate (Pi) transporter and low-affinity manganese transporter	PHO84	Saccharomyces cerevisiae	P25297		Q
Multivalent adaptor protein that facilitates vesicle-mediated vacuolar protein sorting by ensuring high-fidelity vesicle docking and fusion, which are essential for targeting of vesicles to the endosome	PEP7	Saccharomyces cerevisiae	P32609		Ø
vav 3 oncogene	Vav3	Rattus norvegicus			
valosin containing protein (p97)/p47 complex interacting protein 1	Vcpip1	Rattus norvegicus	Q8CF97		Ø
Essential t-SNARE that forms a complex with Tlg2p and Vti1p and mediates fusion of endosome-derived vesicles with the late Golgi	TLG 1	Saccharomyces cerevisiae	Q03322		Q
Peripheral membrane protein required for vesicular transport between ER and Golgi and for the 'priming' step in homotypic vacuole fusion part of the	SEC17	Saccharomyces	P32602		<u>6</u>
S Done			a	uto: en-	ZA 👹

Overview for a single-term query. The OntoDas interface, showing a query involving just one term, *membrane fusion*. The query is quite general, returning 262 gene products. At this stage, the researcher is interested in narrowing the result set down using terms related to GTPase regulation.

those with HIV/AIDS or undergoing chemotherapy [31]. The bacterium invades host cells via phagocytosis (being enclosed in a membrane-bound vesicle called a phagosome) and the primary defence strategy of the host is to restrict the *Listeria* bacilli within phagosomes and promote fusion with lysosomes. The lysosome is an intracellular vesicle that is highly bactericidal and contains many hydrolytic enzymes which kill and digest the bacteria [32,33]. Phago-lysosome fusion can only occur once the pathogen-containing phagosome undergoes a sequential series of maturation events [33,34]. The process of phagosome maturation, phago-lysosome fusion and subsequent bacterial killing is regulated by the *Ras related protein 5a (Rab5a)* in response to *interferon-gamma* signalling [35,36]. When bound to GTP, *Rab5a* is biologically

active and while carrying out it cellular functions, the GTP is hydrolysed into GDP. The inactive GDP-bound *Rab5a* becomes activated once more when the GDP molecule is replaced by a GTP molecule. The conversion between GTP-bound and GDP-bound states is facilitated by GTPase-activating proteins (GAPs) and guanine nucle-otide exchange factors (GEFs). As part of its survival strategy, *Listeria* delays phago-lysosome fusion in order to "buy time" for itself so that it can escape from the phago-some via the activity of its secreted virulence factor, listeriolysin O [37]. *Listeria* delays phagosomal maturation by inhibiting the activity of *RAB guanine nucleotide exchange factor* (*GEF*) *1* (*Rabge1*), thereby preventing the exchange of inactive GDP-bound *Rab5a* for active GTP-bound *Rab5a* at the phagosomal membrane [38]. It is of interest

	<u>T</u> ools <u>H</u> elp	
🕨 🔹 💰 🔇 🔂 🚺 http://ont	odas.nbn.ac.za/ontodas.h	ıtml?terms=G0:0006944
Golgi vesicle fusion to target membrane	biological_process	1 add to query
Golgi vesicle transport	biological_process 🛄	GTPase activator activity
Golgi-associated vesicle	cellular_component 📖	
gonad development	biological_process	Accession: GO:0005096
gravitropism	biological_process 🛄	Ontology: molecular_function
grooming behavior	biological_process 🛄	Chronogy. molecular_runction
GTP binding	molecular_function 🛄	Synonyms: broad: GAP
GTP-dependent protein binding	molecular_function 🛄	Definition: Increases the activity of a GTPase, an
GTPase activator activity	molecular_function 🛄	enzyme that catalyzes the hydrolysis of
G TPase activity	molecular_function 🛄	GTP.
GTPase binding	molecular_ guanyl-nucle	eotide exchange factor activity
GTPase regulator activity	molecular_	-
guanyl nucleotide binding	molecular_	GO:0005085
guanyl ribonucleotide binding	molecular_ Ontology:	molecular_function
guany-nucleotide exchange factor activity	molecular_	: exact: GEF
gut development	biological	narrow: GNRP
gut morphogenesis	biological	alt_id: GO:0008433
🖥 H (50 terms)		alt_id: GO:0019839 exact: guanyl-nucleotide release
		factor activity
I (84 terms)		exact: guanyl-nucleotide releasing factor
🖬 J (2 terms)	<u> </u>	
🖬 K (9 terms)		
n L (44 terms)		

Combinable terms panel. The "combinable terms" panel of the *membrane fusion* query. The biologist has used the "group alphabetically" feature to look for terms beginning with "G". Clicking on the book icon next to the terms *GTPase activator activity* and *guanyl-nucleotide exchange factor activity*, they get details for both terms. The definitions pop up in a window, as well as synonyms, and provide the researcher with additional guidance as to which term best represents the concepts they are interested in.

to the researcher if there are other GEFs or GAPs involved in regulating phagosomal maturation and phago-lysosome fusion.

Scenario

1. The biologist begins with the term *membrane fusion*, since phagosomal maturation and phagolysosome fusion involve a series of membrane fusion events. The biologist is interested in terms pertaining to the regulation of *Rab5a*, which is a protein that has GTPase activity. The query for this single term is shown in Figure 4. By searching the combinable terms, the biologist sees that there are

terms named GTPase activator activity and guanyl-nucleotide exchange factor activity.

2. To determine exactly how the Gene Ontology defines "GTPase activator activity" and "guanyl-nucleotide exchange factor activity", the researcher clicks on the book icon next to the term to pop up its definition. This is shown in Figure 5. Having determined that the GO term *GTPase activator activity* refers to the process of increasing the activity of a GTPase through the hydrolysis of GTP, and that *guanyl-nucleotide exchange factor activity* refers to stimulating the exchange of GDP by GTP nucleotides

	y2, a protein DAS client - Mozilla Firefox
	ntodas.nbn.ac.za/dasty.html?q=Q07468&label=BIOSAPIENS&t= 🏫 🔽 💽 🔹 🥥
ONTOLOGY ANNOTATIONS	
name fungal-type vacuole	accession ontology GO:0000324 cellular_component
fungal-type vacuole	GO:0000324 cellular_component
vacuolar membrane	GO:0005774 cellular_component
autophagy	GO:0006914 biological_process
vacuole organization and biogenesis	GO:0007033 biological_process
vacuole organization and biogenesis	GO:0007033 biological_process
	GO:0007034 biological_process
vacuolar protein catabolic process	GO:0007039 biological_process
Rab guany - nucleotide exchange factor ad	_
HOPScomplex	GO:0030897 cellular_component
piecemeal microautophagy of nucleus	GO:0034727 biological_process
vacuole fusion, non-autophagic	GO:0042144 biological_process
Check boxes to construct a query to retrieve g language form below:	gene products annotated with the selected terms. As you select terms, the query will be represented in natural
Retrieve gene products that participate in late gene products	endosome to vacuole transport and have activity Rab guanyl-nucleotide exchange factor activity = 1
Click here to execute.	
FEATURES DETAILS	
MANIPULATION OPTIONS	
GRAPHIC	
Done	auto: en-ZA 🛛 🧩

Dasty2 additions. Dasty2, showing the "Ontology Annotations" panel, which forms part of OntoDas. Shown here is the Dasty2 view for the protein encoded by the gene *Vam6*. Each ontology term used to annotate the given protein is displayed. Check boxes enable a combination of terms to be selected to construct a new ontology-term based query, the results of which are previewed below. Two terms have been selected for the final query.

associated with a GTPase, they select *GTPase activator activity* to add to the query by clicking on the link marked "add to query".

3. This query returns only one gene product, *RABEP1*, which the researcher recognises as a GAP that interacts with *Rabgef1* and stimulates *Rabgef1*-mediated guanyl-nucleotide exchange on *Rab5a* resulting in endocytic membrane fusion [39]. Indeed, in *Listeria*-infected macrophages of mice that are highly susceptible to *Listeria* infection, *Rabgef1* expression was found by microarray to be down-regulated as compared to macrophages in resistant mice [40]. However, the researcher is interested in finding new gene products to develop new hypotheses, so, bring-

ing up the substitution panel for *GTPase activator activity*, shown in Figure 1, they substitute *guanyl-nucleotide exchange factor activity*. In this view, they are also presented with lexical neighbours of the term which can be used in its place in the query.

4. On executing the query, the researcher finds seven results, including GEFs such as *RIMS1*, *VAM6*, *VAV3*, *SIZ*, *VPS39* and *VPS41*. Surprisingly, the researcher notices that *Rabgef1* is not annotated in the GO database to possess GEF activity even though its GEF activity has been proven experimentally [39] (and is implied in its name). For each of the gene products, the researcher follows the external links, and views their annotations in the Dasty view.

File Edit View Higtory Bookmarks Tools Help File Edit File Edit File File File Edit File </th
QUERY SUMMARY Retrieve gene products that <i>participate in</i> late endosome to vacuole transport and <i>have activity</i> Rab guanyl-nucleotide exchange factor activity TERM: late endosome to vacuole transport TERM: Rab guanyl-nucleotide exchange factor activity COMBINABLE TERMS(62 terms)
Retrieve gene products that <i>participate in</i> late endosome to vacuole transport and <i>have activity</i> Rab guanyl-nucleotide exchange factor activity TERM: late endosome to vacuole transport TERM: Rab guanyl-nucleotide exchange factor activity COMBINABLE TERMS(62 terms)
exchange factor activity TERM: late endosome to vacuole transport TERM: Rab guanyl-nucleotide exchange factor activity COMBINABLE TERMS(62 terms)
TERM: Rab guanyl-nucleotide exchange factor activity COMBINABLE TERMS(62 terms)
COMBINABLE TERMS(62 terms)
QUERY RESULTS (1 gene products)
Full Name Symbol Species UniProt Entrez Dasty
Vacuolar protein that plays a critical role in the tethering steps of vacuolar membrane fusion by VAM6 Saccharomyces C07468
🔽 Done auto: en-ZA 🧩

Results of a focused query. The overall OntoDas view, showing the narrowed down result set of just one gene product.

5. Dasty2 is used by the researcher to visualise the ontology terms used to annotate VAM6. Also available to them is the full Dasty2 view of sequence annotations for the protein from a large number of different databases. This is shown in Figure 6. In the list of ontology terms they see Rab guanyl-nucleotide exchange factor activity and late endosome to vacuole transport. This interests them, since Listeria interferes with Rab5a activity by modulating the activity of Rabgef1, a Rab GEF. They postulate that Listeria may also manipulate the activity of other Rab GEFs in order to hinder late endosome to vacuole transport and thereby prevent phagosome maturation and phago-lysosome fusion. Curious to find out what other proteins may be a target of Listeria, they check the terms late endosome to vacuole transport and Rab guanyl-nucleotide exchange factor activity to create a new query.

6. As shown in Figure 7, the query for these two terms is quite specific, returning only one gene product, *VAM6*. The biologist has identified one gene and generated the hypothesis that this gene may be negatively regulated by *Listeria* as part of the bacterium's survival strategy. The biologist can now test this hypothesis, generated through their interaction with OntoDas, in the wet laboratory.

Additional visual considerations

OntoDas aims to provide as much useful information as possible, without overwhelming the user. To this end, OntoDas employs the following visual techniques: i) framing of queries in controlled natural language; ii) visual grouping and sorting of long lists of items; iii) the provision of grouping and sorting; iv) additional visual cues (colours, spatial arrangement, etc.) These are described in more detail below:

Queries are framed in controlled natural language so as to make them easier to understand. This representation uses phrases based upon the formal relations proposed by Smith *et al* [41]. The phrase "*participate in*" is used to refer to terms from the biological process ontology, to express the relation *has participant*. The phrase "*are located in*" refers to terms from the cellular component ontology, to express the relation *has location*. For terms from the molecular function ontology, since no relation has been agreed on, the phrase "*have function*" is used, expressing a simple, non-specific property relation.

Cues providing "information scent" have been included to guide users when choosing queries. Information scent is defined as "the (imperfect) perception of the value, cost or access path of information sources obtained from proximal cues" [42]. OntoDas provides these cues firstly in the form of query previews, and secondly through complete term definitions available in popup windows for each candidate term to be added to a query. Full term definitions may be useful because term names themselves are often ambiguous, whereas their natural language definitions are more likely to ensure terms' appropriate interpretation [14].

Dynamic grouping and sorting of lists of items can help to reduce cognitive load on users when searching for specific items by organising the lists into smaller, ordered lists which can be more easily visually processed [6]. In the OntoDas interface, two long lists of items are present: the list of combinable terms, and the list of resulting gene products. Controls are provided for the grouping and sorting of items in these lists. Additionally, similar terms which can be substituted for a term already in the query are visually grouped into parents, siblings, children and lexical neighbours.

The query execution service

The query execution service provides the bridge between the browser-based Ajax component of OntoDas and the GO database. It is a RESTful web service; under the base URL of OntoDas there is a /queryservice/ directory, under which can be found a set of web service methods mapped to sub-URLs. These can be invoked via HTTP GET requests, with parameters being passed in the URL. The results are encoded as JSON, which can be easily decoded from within the browser-based component. The API for this service is included as an appendix to this paper.

The service was implemented as a prototype in Python, using the TurboGears framework. The final version was implemented as a Java web application to be run on the Apache Tomcat server. Queries are executed against a MySQL database loaded with the GO-lite MySQL data, processed additionally by Java code, and encoded into JSON. Lexical similarity queries are computed by invoking the OLS SOAP service from within the Java code. This architecture is illustrated in Figure 2.

Computing combinable sets of terms

Definition 1 *Given an ontology defined as a digraph consisting of a set of terms T and a set of edges representing the transitive inheritance relation I on T × T, the successor set S*_t \subseteq *T for any given t* \in *T is defined:*

$$s_t \in S_t \Leftrightarrow tIs_t$$

Definition 2 Given a successor set S_t for a given term t, and given a set of instances, C of T, related by an instance relation R on $C \times T$, the instance set $C_t \subseteq C$ of t is defined:

$$c \in C_t \Leftrightarrow \exists s_t \in S_t; cRs_t$$

The GO MySQL database is provided with the transitive closure of the graph of ontology terms pre-computed. This can be used to compute S_t for a term. From this set, C_t can be computed using the relation R, represented within the database by the "association" table. OntoDas uses SQL statements of the following form to determine C_t :

SELECT DISTINCT association.gene_product_id FROM term INNER JOIN graph_path

ON (term.id = graph_path.term1_id) INNER JOIN association ON

(graph_path.term2_id = association.term_id) WHERE term.id = 12345

Definition 3 Given a set of ontology terms $\{t_1, t_2, \cup\}$, and their respective instance sets, C_{t1} , C_{t2} , \cup , the set of common instances, C_c for those terms is:

$$C_{t1} \cap C_{t2} \cap \cup$$

To compute $C_{c'}$ OntoDas computes C_t for each term, then uses a standard set library to intersect these sets. This is the "result set" returned to the user via the OntoDas web user interface.

To implement query previewing, it is necessary to ensure that when a user is presented with terms which can be added to a query, they are only presented with those terms which will return a result. More formally: **Definition 4** Given a common set of instances $C_{c'}$ for a set of terms $Tq \{t_1, t_2, \cup\}$, the set of combinable terms, T_c for T_q can be defined:

$$t_c \in T_c \Leftrightarrow C_t \cap C_c \neq \{\}$$

Or, equivalently:

$$t_c \in T_c \Leftrightarrow \exists c \in C_c \mid c \in C_t$$

A simple way to compute the T_c would be to combine T_q with each other term in the ontology, then to test for each new query whether the result set was empty. However, this way could be extremely inefficient, as C_c would need to be computed around 25 000 times. A more efficient way would be to work backwards from C_c for $T_{q'}$ since every term used to annotate a gene product in C_c must at least produce that gene product when combined with $T_{q'}$ and hence must be in T_c . Furthermore, due to the transi-

tivity of the inheritance relation, every ancestor of each of those immediate terms must also be in T_c . Furthermore, since every member of T_c must be either directly or transitively related to at least one of the gene products in C_c , the complete set of all the terms immediately annotating those gene products, and their ancestors, is equivalent to T_c . Pseudocode describing how OntoDas computes T_c in this way is shown in Figure 8.

Results and discussion OntoDas itself

OntoDas is a graphical web-based tool for constructing queries against the Gene Ontology database. OntoDas helps biologists to formulate and refine queries involving multiple ontology terms. By using query previews, all queries constructed within OntoDas are guaranteed to return at least one gene product. OntoDas improves on existing form-based interfaces by providing visual cognitive support to biologists when constructing queries. Finally,

```
Input: Set queryTerms
```

```
Set immediateTerms = {}
Set combinableTerms = {}
Set ancestorsOfQueryTerms = {}
Set geneSet = getCommonGeneSet(queryTerms)
for gene in geneSet:
    immediateTerms.add(getTermsForGene(gene))
for term in immediateTerms:
    combinableTerms.add(getAncestorsForTerm(term))
for queryTerm in combinableTerms:
    ancestorsOfQueryTerms.add(getAncestorsForTerm(queryTerm))
combinableTerms.remove(ancestorsOfQueryTerms)
return combinableTerms
```

Figure 8

Pseudocode showing how OntoDas computes combinable terms. As described in the text, OntoDas works backwards from the result set of the current query to determine all of the terms which can be combined with it to produce a query with a non-empty result set. Ancestors of the query terms themselves are excluded, since adding them to the query would be redundant.

OntoDas was designed in collaboration with biologists, ensuring that the way in which biologists work was a prominent factor in the design.

Evaluation of the finished tool

The tool was evaluated with a group of five domain experts (laboratory biologists). The biologists were confronted with a simple scenario: building a query and executing it – the query had to contain at least one GO term. The goal of the exercise was to understand how domain experts were building the query, how they were using the interface and how the interface could be improved.

From the exercise it was clear that OntoDas simplifies the process of building conceptual queries. The use of ontology concepts allowed the biologists to build queries that required more visualization tools as well as more cognitive support not only to retrieve the information but also to manipulate results. In this respect OntoDas was found to be better suited to this task than other existing tools. Nevertheless, the biologists requested further features, including:

- building of queries using relationships amongst terms (such as "is next to" for anatomy terms)
- reducing the amount of information displayed in the Dasty2 view (the biologists found they were scrolling through very long lists)
- tabbed views to allow results from different queries to be compared

An important outcome was the importance domain experts placed on features to facilitate viewing and organising information. Although OntoDas provides features to fulfil this, the use of even more sophisticated techniques could aid biologists in accessing and integrating information.

During the session the biologists constantly requested lists of combinable terms along with a facility for specifying relationships. For instance, providing the anatomical term "skull" then requesting a list of anatomical features both physically adjacent to the skull and combinable in a query with it. OntoDas cannot currently support this functionality because the ontology it works with (GO) relies on an *IS_A* hierarchy and a limited set of *PART_OF* relations. The same is true of most bio-ontologies, which similarly only represent taxonomic relations [10]. This supports the idea that more expressive relations, for instance those described by Smith *et al* [41], would be useful inclusions to bio-ontologies. A noteworthy observation during the evaluation was that the biologists constantly demanded substantially more expressivity from both the tool and the ontologies than is currently available.

In summary, the facility provided by OntoDas, to build conceptual queries aided biologists when carrying out the process of biological information integration. Nevertheless, once biologists began using OntoDas, they produced requirements for more sophisticated tools to carry out more complex queries, and provide greater facilities for visual data manipulation. This suggests that there is room in the future both for more expressive bio-ontologies and for more sophisticated visual tools which leverage these.

Comparison with similar tools

As summarised in table 1, five tools have been selected as being sufficiently related to OntoDas for a meaningful comparison to be made. Within the molecular biological domain, AmiGO [17], MartView [21] and GViewer [22] were selected. All of these tools provide some querying capability for bio-ontologies, although only the latter two allow multiple term queries. All provide basic form-based interfaces to this functionality, without narrowing down the options presented as the query is built, as OntoDas does. Consequently, all are susceptible to the problems of finding both syntactically correct and semantically combinable terms, which OntoDas overcomes. Furthermore, no usability engineering was carried out on these interfaces, as was on OntoDas. Outside the domain, both DOPE [43] and Flamenco [43] do overcome these difficulties, but neither are applied to molecular biological ontologies. Also, although extensive usability work was carried out during the development of Flamenco, both the target users (visual artists) and the information being queried (images and their metadata) lie far outside of the domain of molecular biology. OntoDas represents the application of best practices established by DOPE and Flamenco within the molecular biological domain.

Limitations

Although OntoDas supports most combinations of terms, two general exceptions exist: that of very general terms, combinable with nearly every term in GO and that of very specific terms which have not yet been used to annotate any gene products. It is unlikely that these will be of direct interest; nevertheless a future improvement to OntoDas may be to investigate ways in which these extreme cases could be used as starting points for queries.

Another limitation lies in the performance for queries in which around 1,000 or more combinable terms exist. Potential solutions include lazy loading of panels, and more server-oriented paging, as well as server-side optimisations such as caching and executing queries natively within MySQL via stored procedures. All of these measures are under consideration for future work.

Future work

In addition to the improvements suggested above, the following are under consideration for future work: Additional web services such as the protein identifier crossreference service (PICR) [44] may provide a greater range of links to other databases for individual gene products. The user interface can be further improved in collaboration with biologists. Extension of OntoDas to work with data annotated by multiple ontologies, such as those used in the mouse [45] and rat [46] genome databases is under consideration. Finally, extension of OntoDas to enable the construction of queries using the "OR" and "NOT" operators (in addition to "AND", which is currently supported) may be useful.

Conclusion

OntoDas makes use of query previews and visualisation techniques to provide visual support in the construction of complex biological queries over the Gene Ontology. It was developed with the participation of biologists and using a detailed biological scenario. OntoDas compares favourably with other tools and fills a previously open niche within the bioinformatics world. Future work includes performance enhancements, interface improvements and investigations of the application of OntoDas to other ontologies and data sets.

Availability and Requirements

Project Name: OntoDas

Project Home Page: <u>http://ontodas.nbn.ac.za</u>; <u>http://</u><u>ontodas.sourceforge.net</u>

Operating System(s): Cross-platform

Programming Languages: JavaScript and Java

Other Requirements: Web browser (for client), Apache Tomcat, MySQL (for server)

License: Apache Software License, version 2.0

Any restrictions to use by non-academics: none

Authors' contributions

KON coded the software and carried out the majority of the theoretical background research. AS provided extensive biological insight into the requirements and design of OntoDas, and provided the biological scenario used in this paper. RJ was the main developer of Dasty2, and provided extensive assistance in integrating it with OntoDas. AG supervised the work, carried out the evaluation with biologists and provided extensive intellectual guidance. HH and DJ provided higher-level supervision.


Acknowledgements

Support for this project was provided by the European Commission within its FP6 Programme, contract number LSHG-CT-2003-503265 (BioSapiens), as well as by the National Research Foundation and the National Bioinformatics Network, both of South Africa.

References

- Wong L: Technologies for integrating biological data. Briefings in Bioinformatics 2002, 3(4):389-404.
- Etzold T, Argos P: SRS-an indexing and retrieval tool for flat file data libraries. Comput Appl Biosci 1993, 9(1):49-57.
- Schuler G, Epstein J, Ohkawa H, Kans J: Entrez: molecular biology database and retrieval system. Methods in Enzymology 1996, 266:141-62.
- 4. Dowell R, Jokerst RM, Day A, Eddy SR, Stein L: The Distributed Annotation System. BMC Bioinformatics 2001, 2:7.
- 5. Garcia A, Chen Y, Ragan M: Information Integration in Molecular Bioscience. Applied Bioinformatics 2005, 4(3):157-173.
- 6. Card S, Mackinlay J, Shneiderman B: Readings in Information Visualization: Using Vision to Think. Morgan Kaufmann 1999.
- Tao Y, Liu Y, Friedman C, Lussier Y: Information visualization techniques in bioinformatics during the postgenomic era. Drug Discovery Today BIOSILICO 2004, 2:237-245.
- 8. Saraiya P, North C, Duca K: An Insight-Based Methodology for Evaluating Bioinformatics Visualizations. IEEE Trans Vis Comput Graph 2005, 11(4):443-456.
- Baehrecke E, Dang N, Babaria K, Shneiderman B: Visualization and analysis of microarray and gene ontology data with treemaps. BMC Bioinformatics 2004, 5:84.
- Searls D: Data integration: challenges for drug discovery. Nat Rev Drug Discov 2005, 4(1):45-58.
- 11. Goble C, Wroe C: The Montagues and the Capulets. Comp Funct Genomics 2004, 5(8):623-632.
- Ashburner M, Ball C, Blake J, Botstein D, Butler H, Cherry J, Davis A, Dolinski K, Dwight S, Eppig J, Harris M, Hill D, Issel-Tarver L, Kasarskis A, Lewis S, Matese J, Richardson J, Ringwald M, Rubin G, Sherlock G: Gene Ontology: Tool for the unification of biology. Nature Genetics 2000, 25(1):25-29.
- Plaisant C, Shneiderman B, Doan K, Bruns T: Interface and data architecture for query preview in networked information systems. ACM Transactions on Information Systems 1999, 17(3):320-341.
- Bodenreider O, Stevens R: Bio-ontologies: current trends and future directions. Briefings in Bioinformatics 2006, 7(3):256-274.
 Yee K, Swearingen K, Li K, Hearst M: Faceted metadata for
- Yee K, Swearingen K, Li K, Hearst M: Faceted metadata for image search and browsing. Proceedings of the conference on Human factors in computing systems 2003:401-408.
- Broekstra J, Fluit C, Kampman A, van Harmelen F, Stuckenschmidt H, Bhogal R, Scerri A, de Waard A, van Mulligen E: The Drug Ontology Project for Elsevier. Proceedings of the WWW'04 workshop on Application Design, Development and Implementation Issues in the Semantic Web, New York 2004.
- 17. The Gene Ontology Consortium: AmiGO! Your friend in the gene ontology. [http://amigo.geneontology.org/].
- European Bioinformatics Institute: QuickQO GO Browser. [http:// /www.ebi.ac.uk/ego/].
- Côté R, Jones P, Apweiler R, Hermjakob H: The Ontology Lookup Service, a lightweight cross-platform tool for controlled vocabulary queries. BMC Bioinformatics 2006, 2006(7):97.
- Kasprzyk A, Keefe D, Smedley D, London D, Spooner W, Melsopp C, Hammond M, Rocca-Serra P, Cox T, Birney E: EnsMart: a generic system for fast and flexible access to biological data. Genome Research 2004, 14:160-169.
- Haider S, Holland R, Smedley D, Kaspryzk A: MartView, a web interface to BioMart. 2007 [http://www.biomart.org/biomart/ martview/].
- Shimoyama M, Petri V, Pasko D, Bromberg S, Wu W, Chen J, Nenasheva N, Kwitek A, Twigger S, Jacob H: Using Multiple Ontologies to Integrate Complex Biological Data. Comp Funct Genomics 2005, 6(7–8):373-378.
- Twigger S, Lu J, Shimoyama M, Chen D, Pasko D, Long H, Ginster J, Chen C, Nigam R, Kwitek A, et al.: Rat Genome Database (RGD): mapping disease onto the genome. Nucleic Acids Research 2002, 30:125-128.

- 24. Fluit C, Sabou M, van Harmelen F: Visualising the Semantic Web, Springer Verlag 2002 chap. Ontology-based Information Visualisation Chapter 3:.
- Goble C, Stevens R, Ng G, Bechhofer S, Paton N, Baker P, Peim M, Brass A: Transparent access to multiple bioinformatics information sources. *IBM Systems Journal* 2001, 40(2):532-551.
- Jimenez RC, Quinn AF, Labarga A, O'Neill K, Garcia A, Hermjakob H: Dasty2, a web client for visualizing protein sequence features. Poster, Joint AFP Biosapiens meeting, ISMB 2007 2007.
- Garrett J: Ajax: A New Approach to Web Applications. 2005 [http://www.adaptivepath.com/publications/essays/archives/ 000385.php].
- Muller M: PICTIVE: an exploration in participatory design. In CHI '91: Proceedings of the SIGCHI conference on Human factors in computing systems New York, NY, USA: ACM Press; 1991:225-231.
- Bødker S, Ehn P, Sjögren D, Sundblad Y: Co-operative Design perspectives on 20 years with the Scandinavian IT Design Model. Proceedings of NordiCHI 2000 2000:22-24.
- Schlech W III: Foodborne Listeriosis. Clinical Infectious Diseases 2000, 31(3):770-775.
- Jurado R, Farley M, Pereira E, Harvey R, Schuchat A, Wenger J, Stephens D: Increased risk of meningitis and bacteremia due to Listeria monocytogenes in patients with human immunodeficiency virus infection. *Clinical Infectious Diseases* 1993, 17(2):224-7.
- 32. Vieira O, Botelho R, Grinstein S: Phagosome maturation: aging gracefully. *Biochem J* 2002, 366(Part 3):689-704.
- Desjardins M: ER-mediated phagocytosis: a new membrane for new functions. Nature Reviews Immunology 2003, 3(4):280-291.
- Desjardins M: Biogenesis of phagolysosomes: the kiss and run'hypothesis. Trends Cell Biol 1995, 5(5):183-6.
- Alvarez-Dominguez C, Stahl P: Increased Expression of Rab5a Correlates Directly with Accelerated Maturation of Listeria monocytogenes Phagosomes. *Journal of Biological Chemistry* 1999, 274(17):11459-11462.
- Prada-Delgado A, Carrasco-Marin E, Bokoch G, Alvarez-Dominguez C: Interferon-γ Listericidal Action Is Mediated by Novel Rab5a Functions at the Phagosomal Environment. Journal of Biological Chemistry 2001, 276(22):19059-19065.
 Portnoy D, Auerbuch V, Glomski I: The cell biology of Listeria
- Portnoy D, Auerbuch V, Glomski I: The cell biology of Listeria monocytogenes infection the intersection of bacterial pathogenesis and cell-mediated immunity. The Journal of Cell Biology 2002, 158(3):409-414.
- Prada-Delgado A, Carrasco-Marin E, Pena-Macarro C, del Cerro-Vadillo E, Fresno-Escudero M, Leyva-Cobian F, Alvarez-Dominguez C: Inhibition of Rab 5 a exchange activity is a key step for Listeria monocytogenes survival. *Traffic* 2005, 6(3):252-265.
- Horiuchi H, Lippé R, McBride H, Rubino M, Woodman P, Stenmark H, Rybin V, Wilm M, Ashman K, Mann M, et al.: A Novel Rab5 GDP/ GTP Exchange Factor Complexed to Rabaptin-5 Links Nucleotide Exchange to Effector Recruitment and Function. Developmental Cell 2001, 1:73-82.
- Schwegmann A, Guler R, Cutler A, Arendse B, Horsnell W, Flemming A, Kottmann A, Ryan G, Hide W, Leitges M, et al.: Protein kinase C {delta} is essential for optimal macrophage-mediated phagosomal containment of Listeria monocytogenes. Proc Natl Acad Sci U S A 2007, 104(41):16251-16256.
- Smith B, Ceusters W, Klagges B, Köhler J, Kumar A, Lomax J, Mungall C, Neuhaus F, Rector A, Rosse C: Relations in biomedical ontologies. Genome Biology 2005, 6:R46.
- Pirolli P, Card S: Information foraging. Psychological Review 1999, 106(4):643-675.
- Stuckenschmidt H, van Harmelen F, de Waard A, Scerri T, Bhogal R, van Buel J, Crowlesmith I, Fluit C, Kampman A, Broekstra J, van Mulligen E: Exploring Large Document Repositories with RDF Technology: The DOPE Project. IEEE Intelligent Systems 2004, 19(3):34-40.
- Cote RG, Jones P, Martens L, Kerrien S, Reisinger F, Lin Q, Leinonen R, Apweiler R, Hermjakob H: The Protein Identifier Cross-Reference (PICR) service: reconciling protein identifiers across multiple source databases. BMC Bioinformatics 2007, 8:401.
- Blake J, Eppig J, Bult C, Kadin J, Richardson J, et al.: The Mouse Genome Database (MGD): updates and enhancements. Nucleic Acids Res 2006, 34(Database issue):D562-D567.



 Twigger S, Shimoyama M, Bromberg S, Kwitek A, Jacob H: The Rat Genome Database, update 2007-Easing the path from disease to data and back again. Nucleic Acids Research 2007:D658.